
SONET

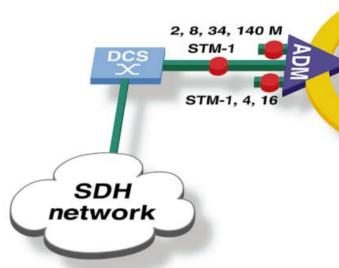


ANT-20: The Flexible, High-Performance Platform









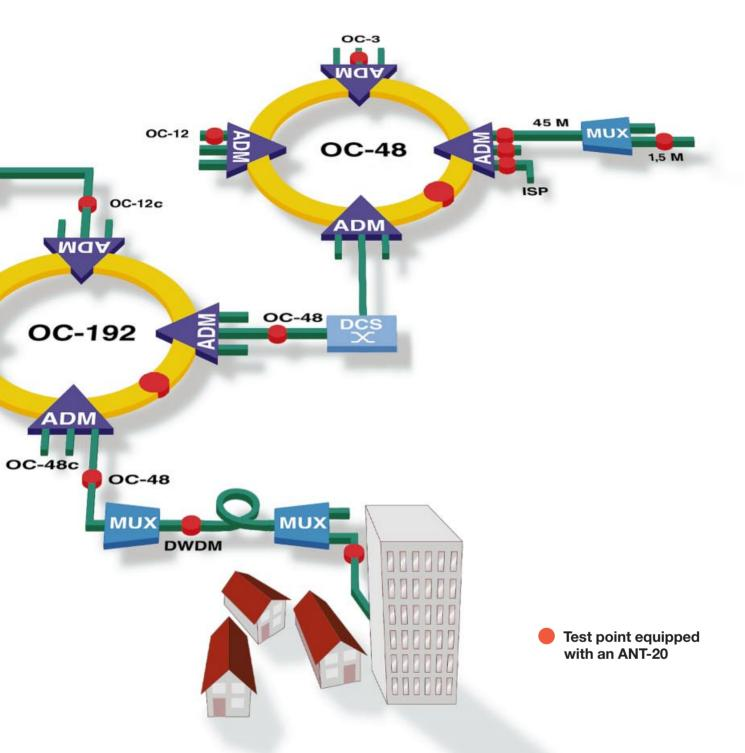
ANT-20: At the forefront with Advanced Network Testing

A permanent challenge

Competition is fierce in the expanding telecommunications market. Nowadays, customers demand next-to-perfect network availability, and top-notch transmission quality has become a given.

The number of service providers is growing too, and not just due to providers merging across borders. Different networks such as Cellular, CATV and the Internet are converging too.

To survive on this playing field, you have to be among the best in both technological and economic terms. Our objective is to be your expert partner as you strive to meet these challenges.



A design future-proofed for success

Technologies are developing rapidly. The ANT-20's flexible platform lets you keep cool in the face of immense change. Whether you are dealing with DSn, SONET, SDH and/or ATM, the ANT-20 keeps you on the safe side, always ready for new standards, higher bit rates and the intelligent system components of the future.

Universal applications

Application areas of the ANT-20 include development labs, conformance and functional tests in production, installation and acceptance, and even pinpoint troubleshooting of in-service networks. We work closely with systems manufacturers and network operators to define new quality standards in technical terms and to guarantee optimum ease of use.

Measurements are the epitome of flexibility. You can investigate all major quality parameters on diverse interfaces, ranging from simple bit error rate tests (BERT) to performance and pointer analysis, and covering even complex synchronization problems. The ANT-20 is a test solution you can customize to meet your own needs.



Detailed parameter settings and test results, or simple operation? DSn, SONET, SDH with all bit rates from 1.5 Mbit/s to 10 Gbit/s, or ATM? Don't worry about alternatives you don't have to choose! The ANT-20 delivers sophisticated, precision test capabilities that are easy to use for *all* of the above bit rates *and* for ATM.

Clear results presentation

You can view all results at a glance, numerically as a complete list of error values or graphically as a histogram. The Zoom function is useful for examining results from a longer test interval with different resolutions. The day or hour resolution gives you an overview, and the minute or second resolution lets you analyze critical phases. To assure the best possible accuracy, the duration of all alarms is saved with 100 ms resolution!


Familiar environment

The built-in PC makes the ANT-20 compatible with your usual work environment. The Windows-based design makes it easier to get familiar with the software and opens up possibilities that are inconceivable with conventional test instruments. Test results are saved internally in the ANT-20 or on diskette, and can be printed in report format on any standard printer. For documentation purposes, you can use PC software such as Microsoft Excel™ or Word™. If you have a question, the built-in Help functions come in handy, delivering the technical background information you need.

ANT-20: Making it easy with a familiar work environment



Sample customer-specific test report Jitter measurement



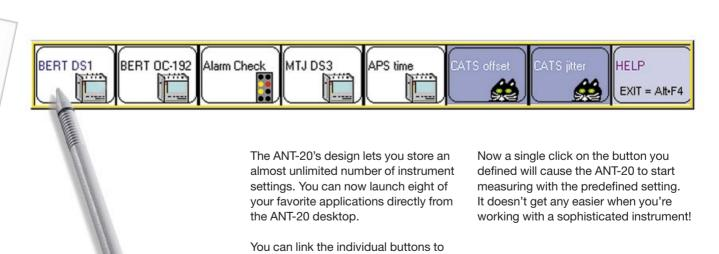
Large, color touchscreen

The large color screen gives you a structured overview of all test results and helps prevent faulty settings. You can keep several windows open at once to keep everything at a glance, with no switching between menu screens. The touchscreen is ideal for field use since you can directly operate the ANT-20 with a pen or your finger right on the screen.



A New Synonym for Simple Operation: Instant Access Buttons

Instant Access Buttons let you directly (i.e. quickly) launch the ANT-20 with commonly used settings. Particularly when installing and accepting SONET/SDH networks, certain measurements tend to occur over and over. Using the instant access buttons, the ANT-20 makes it easy to tackle such measurements.



stored settings for the ANT-20 or CATS test sequencer. Or you can link the user manual stored by the instrument in PDF format to one of the buttons, or any other useful document

you look at frequently.



ANT-20: Modular design allows user customization

High-performance computer

built into ANT-20 (fixed module)
with mouse port,
PCMCIA interfaces A and B,
external keyboard port,
external monitor port,
external printer port
and RS-232 interface.

DSn/SONET up to OC-12:

Electrical and optical interfaces for DSn and SONET up to OC-12 (fixed module, various configurations possible)

SONET OC-48:

Electrical and optical interfaces for 2.488 Mbit/s

Jitter/wander at OC-48:


Jitter/wander generation and analysis at 2.488 Mbit/s as per ITU-T 0.171 and 0.172



ATM BAG:

Easy to operate BAG broadband analyzer/ generator module (SVC) with ATM test controller for accepting, installing, testing and maintaining ATM systems (switched and permanent virtual connections)





SONET OC-192:

Optical interfaces for 9.953 Mbit/s.

In preparation:

- OC-192c BERT
- Jitter/Wander as per 0.172
- Electrical interface
- Through mode

Optical power splitter for external protected monitor point



ANT-20 - Compact and handy for field work Free slot for OC-48 or jitter. SONET and SDH mappings, even in combination with ATM realtime analysis work on SONET/SDH/DSn interfaces from 1.5 Mbit/s to 2.5 Gbit/s.



ANT-20SE - Everything you need, in a portable unit

With four free slots. ANT-20SE can do more than the ANT-20 and is ready for future combinations of different tests.

The most unique feature is the combination and parallel operation of all bit rates up to OC-48/STM-16 with jitter/wander up to 2.5 Gbit/s and ATM in a single unit.

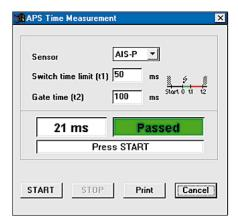


ANT-10Gig – Equipped for future developments With its OC-192/STM-64 optical interface, ANT-10Gig extends the capabilities of the ANT-20SE to handle the higher bit rates of 10 Gbit/s systems. This enables access to all common interfaces from 1.5 Mbit/s to 10 Gbit/s and covers all standardized mappings. An integrated solution for jitter and wander measurements at 10 Gbit/s is under development.

The ANT-20 has everything you need to optimize your network. Some of the many possibilities are as follows.

Assure proper APS operation

Delayed ring switching? This can cause entire ring span or even whole rings to be taken out of operation. The ANT-20 makes it easy to measure the switch-over time from "working line" to "protection line". If faults occur, the instrument enables detailed analysis of the APS protocol procedures so you can immediately detect faulty commands.



Sample results from a switch-over time measurement



ANT-20: Innovative functions offer ideal support

Assess quality on OC-12c/OC-48c/OC-192c* lines

OC-48c can now be used to provide uniform bandwidths for IP and ATM. The previous limit was right around 600 Mbit/s, implemented using OC-12c. OC-48c quadruples the payload capacity to 2.4 Gbit/s. This technology is used primarily to link high-speed data networks.

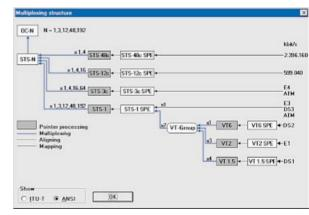
* OC-192c in preparation

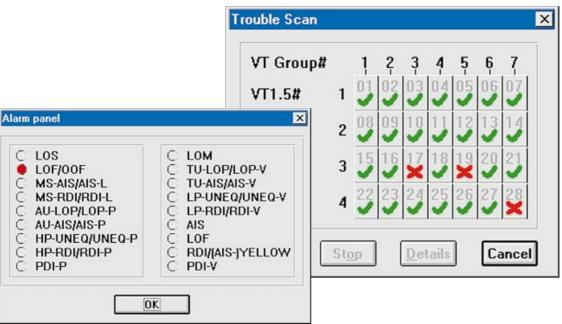
OC-48c

However, a large bandwidth is no use if data packets have to be continually retransmitted due to transmission errors. Faulty channels are not profit-makers for service providers.

The ANT-20 supports this new technology to help you to quickly track down problems.

When equipped with the OC-12c, OC-48c and OC-192c* options, the ANT-20 becomes a full-featured "concatenation tester".





SCAN mode: The ANT-20 checks all channels for proper connection, synchronization and alarms in the incoming signals.

Autoconfiguration Searches for signal and unknown content Tests for error-free connection of all SONET channels Trouble SCAN Checks all incoming SONET channels for errors/alarms Search Search Searches for test channels in SONET signals Auto SCAN Analyzes the structure of an SONET signal up to OC-192

Save time and avoid errors with automatic test functions

Unknown signal structure? Improper configuration? Looking manually for the right channel? The ANT-20 has automatic test modes to simplify test start-up and to provide a fast overview of four-channel systems. Using multistage analysis, you can view the status of individual channels with a click of the mouse.

Check and optimize quality of service in your ATM network

You can use the ANT-20 to effectively test your ATM network and/or network elements for proper operation and quality of service (QoS). Depending on the application, the ANT-20 has test solutions for permanent virtual circuits (PVC) and switched virtual circuits (SVC).

The major applications are as follows:

- Signaling emulation as per ATM Forum UNI 3.0/3.1 and ITU-T Q.2931/Q.2961
- SVC and PVC testing
- Automatic end-to-end testing of SVCs
- Real-time measurement of ATM QoS on four channels simultaneously
- Tests of all traffic contract parameters
- ATM terminal simulation for dial-up circuits
- Graphical evaluation using load charts





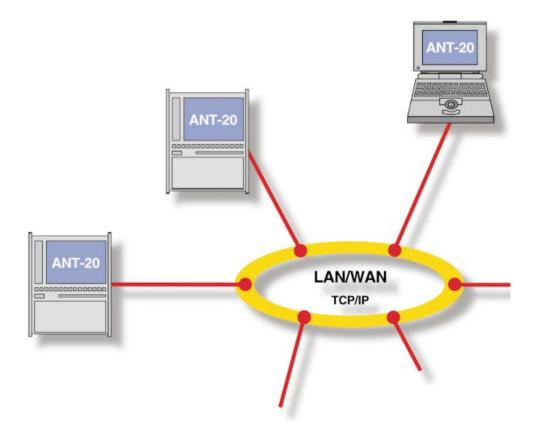
This means you can remotely operate any software installed on the ANT-20, such as the CATS test sequencer. You can control complicated and time-consuming tests from the office or from your home.

This is the basis for some time-saving applications:

- Operation of several ANT-20s from a central office, e.g. for point-to-point measurements.
- Help with on-site test problems.
 A specialist in the main office can monitor the user interface of the ANT-20 in parallel and give the local operator suggestions on how to solve the problem.
- Using an external test point scanner, you can switch between prepared test points from anywhere, at any time, in order to perform interactive measurements or test sequences.

ANT-20: Simple remote operation, interactive or fully automated

Remote operation is easy with the ANT-20. All you need is a laptop and a modem or LAN connection. Thanks to the Windows-based design, you can run the same software on the ANT-20 and the laptop. The user interface you see on the laptop is identical to the one on the ANT-20.




Save time and money through automation

The CATS* test sequencer is a test automation software package that runs on the ANT-20's built-in PC. It is the ideal tool for automating repetitive test procedures. It provides support in handling standard tests.

Without any programming background, you can still easily create test sequences to meet your own specific needs. A number of predefined, user-modifiable test steps are provided for your immediate use.

Test automation is particularly important when commissioning network elements and/or lines. The various measurements can be performed in sequence and documented.

The ANT-20 CATS test sequencer is just as effective for acceptance measurements and in development and production of network elements.



Once created, a test sequence can be recalled at any time. Each run of a sequence generates a file with all result data and a clear PASS/FAIL for each test step and the overall sequence.

ANT-20: Automated test sequences with reproducible results

Sample test sequence for commissioning 2 Mbit/s leased lines:

Basic settings	TX 1.5 Mbit/s RX 1.5 Mbit/s	Set TX signal structure Set RX signal structure
Test of parameters	View Alarm Continuity Check Pulling Range Check LOS Jitter Measurement Jitter Tolerance Delay Measurement	Check for no alarms BERT in channel Check pulling range (offset) Set LOS, wait for AIS Measure intrinsic jitter Measure jitter tolerance Measure signal delay
Test end	Thank You	End of test

^{*} CATS CVI Application Test Sequencer

ANT-20: A reliable solution for jitter and wander

Tight standards for synchronization

Higher bit rates, combined with synchronous technology, are making greater demands of the clock quality within networks. For quality assurance purposes, international standards have defined stringent limits for jitter and wander.

Precision test equipment lets you know immediately whether the outgoing clock quality meets these standards and how network elements respond to poor clock quality.

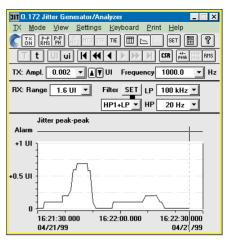


A comprehensive solution for jitter and wander

The ANT-20 can generate and analyze jitter and wander for bit rates from 1.5 Mbit/s to 2488 Mbit/s and is fully compatible with ITU-T Recommendation 0.172, making the instrument the ideal solution for handling diverse tests and delivering insightful, comparable and precise results.

You can measure the following:

- Output jitter
- Maximum tolerable jitter (MTJ)
- Jitter transfer function (JTF)
- Mapping and pointer jitter (combined jitter)
- Peak-to-peak jitter, RMS jitter and jitter vs. time
- Wander generation and analysis
- MTIE/TDEV offline analysis



Wondering how the output jitter varies over time? The "Jitter vs. time" display provides an excellent overview.

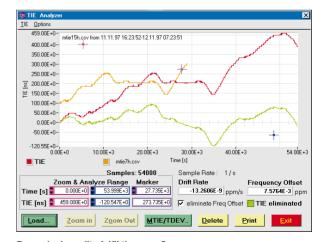
Additional functions to keep you ahead

Some other cleverly conceived functions allow the ANT-20 to perform fast and reliable wander analysis. Wander analysis results are as follows:

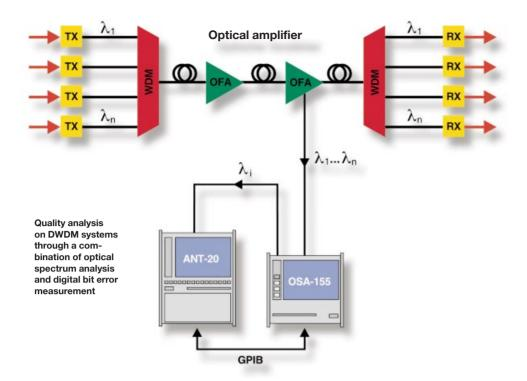
- Time interval error (TIE)
- Maximum time interval error (MTIE), based on TIE data.

With MTIE/TDEV offline analysis, you can evaluate wander results measured and stored by the ANT-20 and graphically display these results and compare them with standardized masks.

You can automate all of the jitter and wander applications using the CATS test sequencer, jitter tests being an important component of acceptance procedures.



Does clock quality fulfil the norm? MTIE/TDEV analysis provides the answer.



The complete solution for DWDM systems

When combined, the ANT-20 and the OSA-155 Optical Spectrum Analyzer enable complete quality analysis of transparent DWDM systems. The OSA-155 has an external monitor output for this purpose. It selects a single DWDM channel from the whole

A CONTROL OF THE PARTY OF THE P

The OSA-155 DWDM Spectrum Analyzer


spectrum, which is then analyzed by the ANT-20 at the digital signal level. You can easily analyze errors at the bit, frame and alarm levels and perform jitter measurements, all in a selected channel of a multicarrier system.

Test solutions for quality monitoring

It is time-consuming to manually setup, start and evaluate the various measurements with the OSA-155 and ANT-20. What is needed is a way to automate the individual test procedures. The CATS DWDM automation software running on the ANT-20 now handles control of the complete test procedure. Each channel is selected in sequence, the optical/transmission parameters measured and the results documented in a test report.

You can edit the relevant parameters for the individual measurements as required.

ANT-20: Access to DWDM systems

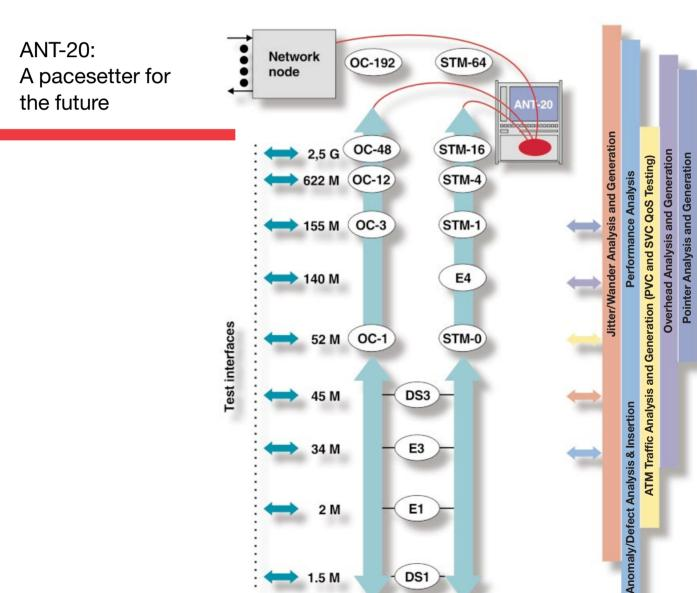




An overview of future trends

Recent years have seen a drastic increase in the popularity of electronic services, with a trend towards global interconnection. The Internet alone has been an incredible growth engine. To meet the new bandwidth requirements, two technologies predominate. Time division multiplexing (TDM) of synchronous channels is used to transmit higher bit rates, while dense wavelength division multiplexing exploits the different optical windows on a fiber. The idea behind both approaches is to make optimum usage of existing optical fiber capacity.

Test tools



Signal structures

Even at 10 Gbit/s, the ANT-20E can break

down signal structures and analyze them

down to the lowest levels.

Related products

T-BERD 310

Communications Analyzer:

Capable of analyzing DWDM, SONET, ATM, DS3, DS1, and DS0 circuits, the T-BERD 310 incorporates all the modular functionality needed to effectively turnup, maintain and troubleshoot today's transport networks. With over 13,000 units deployed, the T-BERD 310 is the industry standard in North America for Central Office transport test applications.



2310 SONET Field Services Module:

Quick, intuitive, and weighing only five pounds, the hand-held TTC 2000 Test Pad 2310 SONET Field Service Module offers an integrated, full-featured, highspeed services testing solution to access networks from multiple locations and provides the information needed to qualify networks for service.



ANT-20: Summary of documentation

ATM:

Pocket Guide for Asynchronous Transfer Mode and ATM Testing TP/EN/PG02/0400/AE repl. 1020



Can you be sure that there are no weak links?

Application Note 71: "Leading the Way with Innovative Jitter & Wander Test Solutions" TP/EN/A071/0799/AE

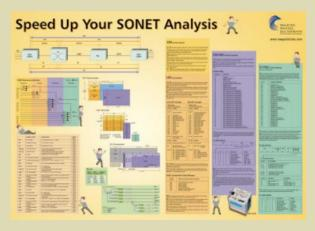
Leading the Way with Innovative



Application Note 55: "Can you be sure

that there are no weak links?" E 3.98/WG1/55

SONET/SDH Poster TP/EN/P002/0400/AE repl. 204



Application Note 59: "Conforming to the Maze of Network Standards" - E02.99/WG1/59

Application Note 62: "Understanding ITU-T Error Performance Recommendations" TP/EN/AN62/0600/AE

Application Note 68: "Get an Overview of Synchronous Networks!" - E 6.99/WG1/68

Application Note 73: "Tandem Connection Monitoring: Fundamentals, Operation, Test Solutions" - TP/EN/AN73/0500/AE

Data sheet: WWG ANT-20 and DominoCOM Advanced Network Tester, SONET TP/EN/D067/0600/AE

Data sheet: WWG ANT-20SE Advanced Network Tester "Speed Evolution", SONET TP/EN/D064/0500/AE repl D054

of SDH and SONET ring structures"

E 04.99/WG1/60

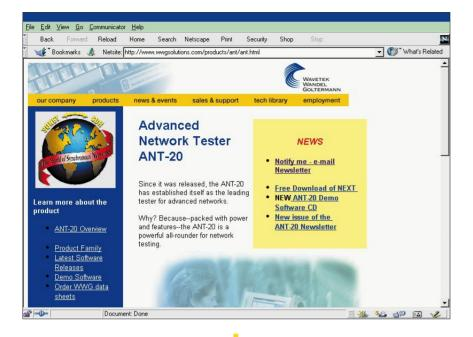
Data sheet: WWG ANT-10Gig Advanced Network Tester, SONET TP/EN/D056/0200/AE repl D048

Advanced Network Testing (periodical): ANT-20 news, issue 1 to 7

ATM Forum Glossary - E 8.97/WG1/192

ANT-20 DEMO CD - TP/EN/CD01/0999/AE

ATM Poster - E 11.99/WG1/174



Headquarters US

Wavetek Wandel Goltermann

P.O. Box 13585

Research Triangle Park, NC 27709-3585

Tel. +1 919 941-5730

Fax +1 919 941-9361

Headquarters Europe Wavetek Wandel Goltermann

Arbachtalstrasse 6

72800 Eningen u. A.

Germany

Tel. +49 7121 86-0

Fax +49 7121 88 99 6

Regional Sales Offices

North America

P.O. Box 13585

Research Triangle Park, NC 27709-3585

USA

Tel. +1 919 941-5730

Fax +1 919 941-5751

Latin America

Av. Eng. Luis Carlos Berrini, 936-8/9. andar

04571-000 São Paulo, SP

Brazil

Tel. +55 11 5503 3800

Fax +55 11 5505 1598

Asia-Pacific

P.O. Box 141

South Melbourne, Victoria 3205

Australia

Tel. +61 3 9690 6700

Fax +61 3 9690 6750

Western Europe

Arbachtalstrasse 6

72800 Eningen u. A.

Germany

Tel. +49 7121 86 2222

Fax +49 7121 86 1222

East Europe, Middle East, Africa

Postfach 13

Elisabethstrasse 36

2500 Baden

Austria

Tel. +43 2252 85521 0

Fax +43 2252 80727

1st Neopalimovskiy per. 15/7 (4th floor)

119121 Moscow

Russia

Tel. +7 095 248 2508

Fax +7 095 248 4189

Internet Address

www.wwgsolutions.com

ant-20.wwgsolutions.com

Subject to change without notice Order no. TP/EN/B009/0800/AE Printed in Germany ©