# **LeCroy**

Depot Melrose, MA 02176
Phone 781-665-1400
Toll Free 1-800-517-8431

99 Washington Street

Test Equipment

Visit us at www.TestEquipmentDepot.com

# WaveJet® 300 Series Oscilloscopes

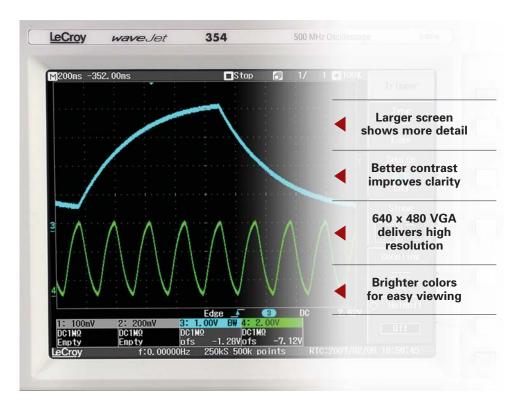


### A Unique Toolset for Portable Oscilloscopes

The right tools make debugging and validating a faster and smoother process. The WaveJet 300 Series provides more tools and greater performance than other oscilloscopes in the 100 MHz to 500 MHz range. It sets a new standard for portable oscilloscopes.

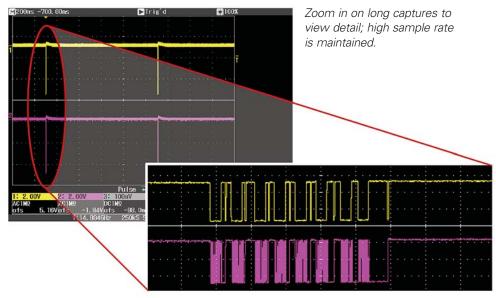
#### **Seeing your Waveforms**

The display of any oscilloscope is the main tool for viewing waveforms; typically displays in small portable oscilloscopes are small, dim low resolution displays. The WaveJet is different, the 7.5" color display is bigger and brighter and offers excellent viewing angles. The 640 x 480 VGA resolution allows you to see waveform details clearer than some other scopes, which offer only 1/4 the resolution.

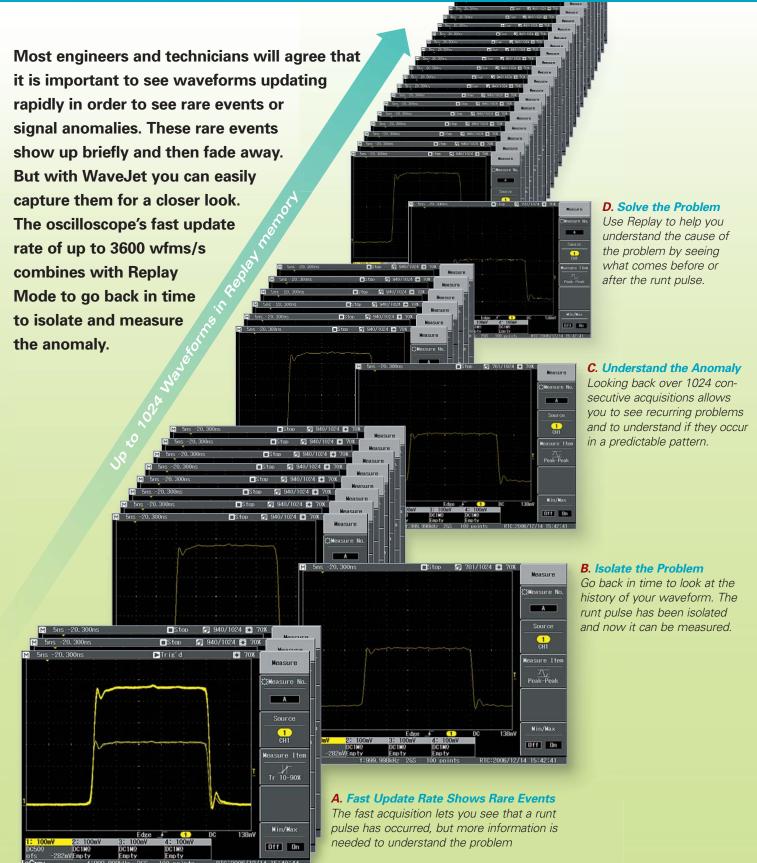


#### **Long Capture Time**

Portable oscilloscopes often suffer from very short memory lengths, preventing you from using the oscilloscope to its full potential. The WaveJet eliminates the tradeoff between high sample rate and long capture by providing up to 200x the capture time of other oscilloscopes in this class at 2 GS/s. This long memory makes the WaveJet the ideal portable oscilloscope for viewing a mix of low-frequency and high-frequency signals, or low-speed signals with fast edges.



### **Replay Mode Isolates Rare Events**



### **Intuitive User Interface Simplifies How You Work**

The WaveJet 300 Series offers a set of features and capabilities not typically found in a portable oscilloscope. Its small form factor boasts the biggest, brightest, highest resolution display in this class. It also provides connectivity through USB, GPIB, and Ethernet. These features, plus the longest memory length available in a small portable oscilloscope, make

the WaveJet truly unique.

#### 1. Display

The 7.5" VGA display allows you to easily view signal details. It also provides room to display measurements and menus without cluttering the waveform grid.

#### 2. Power Up Time

The WaveJet is on and ready to use in less than 3 seconds.

#### 3. Connectivity

Documenting your work is easy using the frontmounted USB port on the WaveJet. Simply press the Print button on the front panel to quickly save screen images to your USB memory device.

#### 4. Probe Sense Ring

Probe attenuation is automatically detected with the WaveJet's probe sense ring, eliminating the need to manually select the attenuation factor.

#### 5. Portability

The small 4" footprint and light weight of the WaveJet means it is easy to carry and use anywhere, even when bench space is limited.

#### 6. Auto Setup

Quickly configure vertical, horizontal, and trigger settings with a single button press.





#### 7. Communication

Communicate with WaveJet using GPIB or Ethernet with WaveJet's



available plug-in remote control accessories. Make use of LeCroy's ScopeExplorer or ActiveDSO tools for easy communication between the WaveJet and your PC.

#### 8. Intensity/Replay Control

Rotate to control waveform intensity, or push to toggle to Replay mode. In Replay mode, rotate this knob to see a history of waveforms captured by the WaveJet.

#### 9. Active Channel Indicators

These channel LEDs are color matched to each waveform on the display. The active channel for the vertical controls is always lit to simplify operation.

#### 10. Push Knobs

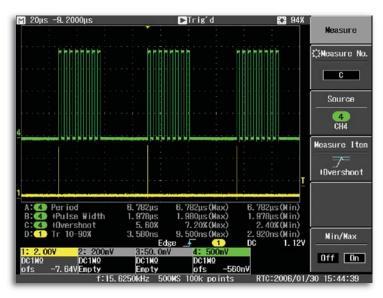
Push the Offset knob to automatically zero the channel offset, or the Delay knob to automatically center the trigger point on the screen.

#### 11. Local Language User Interface

Select from 9 different language preferences.

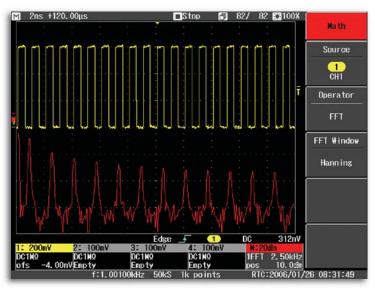


### All The Capabilities You Need




#### **Automatic Measurements**

Save time making measurements on your signals by using the 26 automatic measurement parameters. See your results color coded to the channels, and with minimum and maximum values displayed.



#### **Waveform Math**

The WaveJet provides math capabilities for additional analysis. Available math functions include sum, difference, product, and FFT. Measurements can then be made on the calculated waveforms.



#### **Triggering**

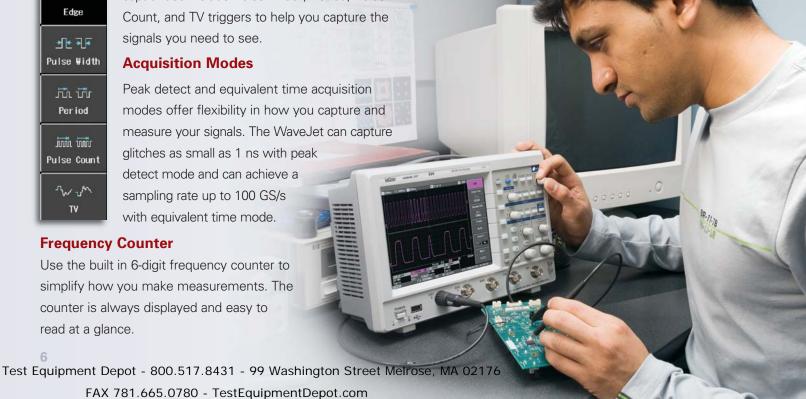
Along with edge triggering, additional triggering capabilities include Pulse Width, Period, Pulse Count, and TV triggers to help you capture the signals you need to see.

#### **Acquisition Modes**

Peak detect and equivalent time acquisition modes offer flexibility in how you capture and measure your signals. The WaveJet can capture glitches as small as 1 ns with peak detect mode and can achieve a sampling rate up to 100 GS/s

#### **Frequency Counter**

Use the built in 6-digit frequency counter to simplify how you make measurements. The counter is always displayed and easy to read at a glance.



## **Specifications**

Specifications	WaveJet 314	WaveJet 312	WaveJet 324	WaveJet 322	WaveJet 334	WaveJet 332	WaveJet 354	WaveJet 352
Bandwidth	100 MHz		200 MHz		350 MHz		500 MHz	
Rise Time	3.5 ns		1.75 ns		1 ns		750 ps	
Input Channels	4	2	4	2	4	2	4	2
Display	7.5" Color f	lat-panel TFT-	LCD, 640 x 4	80 VGA				
Sampling Rate (single-shot)	1 GS/s 2 GS/s (Interleaved), 1 GS/s (all channels)							
Sampling Rate (RIS)	100 GS/s							
Peak Detect Period	1 ns							
Memory Length	500 kpts/Ch (all channels)							
Capture Time	500 μs at 1 GS/s, 250 μs at 2 GS/s							
Vertical Resolution	8 bit							
Vertical Sensitivity	2 mV/div–10 V/div 2 mV/div–10 V/div, 2 mV/div–2 V/div (50 s				div (50 Ω)			
Vertical (DC) Gain Accuracy	± (1.5% + 0.5% of full scale)							
BW Limiting Filters	20 MHz			20 MHz, 200 MHz				
Maximum Input Voltage	400 V CAT I			400 V CAT I, 5 V <sub>rms</sub> (50 Ω)				
Input Coupling	GND, DC 1 MΩ, AC 1 MΩ			GND, DC 1 M $\Omega$ , AC 1 M $\Omega$ , DC 50 $\Omega$				
Input Impedance	1 MΩ ±1.5%   20 pF			1 MΩ ±1.5%   16 pF, 50 Ω ±1.5%				
Probing System	BNC with P	robe Sense F	Ring					
Probes	PP010 (One per Channel)		PP006A (One per Channel)					
Timebase Range	5 ns/div-	-50 s/div	2 ns/div-	–50 s/div	1 ns/div-	-50 s/div	500 ps/di	v–50 s/div
Roll Mode	50 ms/div–5	50 s/div (100 l	kS/s maximur	n)				
Timebase Accuracy	10 ppm (typ	oical)						
Triggering								
Triggers	Edge, Glitch, Period, Pulse Count, TV							
Measure, Zoom, Math and Replay								
Measure	Base, Cycle Mean, Cycle RMS, Duty Cycle, Fall Time (90-10%), Fall Time (80-20%), Frequency, Integral, Maximum, Mean, Minimum, Number of +Pulses, Number of -Pulses, +Overshoot, -Overshoot, Peak-Peak, Period, +Pulse Width, -Pulse Width, Rise Time (20-80%), Rise Time (10-90%), RMS, Skew, Skew@level, Top, Top-Base							
Zoom	Use the front panel QuickZoom button to zoom all waveforms in a separate zoom grid.							
Math	Sum, Difference, Product, FFT (up to 8 kpts with Rectangular, Von Hann, or Flat Top)							
Replay	Look back at the history of waveform acquisitions (maximum 1024 acquisitions)							
Physical Dimensions								
Dimensions (HWD)	190 mm x 2	285 mm x 102	2 mm (7.5" x	11.2" x 4")				
Net Weight	3.2 kg; 7 lbs	S.						

### **Ordering Information**





#### The WJ-CASE Accessory

The small form factor of the WaveJet makes it convenient to move from lab to lab or from the lab in to the field. The WJ-CASE accessory serves as both a carrying case with shoulder strap (not shown) and a protective front cover. Simply slide the WaveJet in to the case and snap on the front cover for transport, when it is time to use the WaveJet remove the front cover and operate the WaveJet while it is still in the case. To make sure you do not lose the front cover turn it around and snap it on to the case from behind.

<b>Product Description</b>	<b>Product Code</b>		
WaveJet 4-Channel/2-Channel Oscilloscopes			
500 MHz, 4 Ch, 2 GS/s (Max.), 500 kpts/Ch with 7.5" Color Display	WaveJet 354		
500 MHz, 2 Ch, 2 GS/s (Max.), 500 kpts/Ch with 7.5" Color Display	WaveJet 352		
350 MHz, 4 Ch, 2 GS/s (Max.), 500 kpts/Ch with 7.5" Color Display	WaveJet 334		
350 MHz, 2 Ch, 2 GS/s (Max.), 500 kpts/Ch with 7.5" Color Display	WaveJet 332		
200 MHz, 4 Ch, 2 GS/s (Max.), 500 kpts/Ch with 7.5" Color Display	WaveJet 324		
200 MHz, 2 Ch, 2 GS/s (Max.), 500 kpts/Ch with 7.5" Color Display	WaveJet 322		
100 MHz, 4 Ch, 1 GS/s, 500 kpts/Ch with 7.5" Color Display	WaveJet 314		
100 MHz, 2 Ch, 1 GS/s, 500 kpts/Ch with 7.5" Color Display	WaveJet 312		

Product Description	Product Code
---------------------	--------------

#### **Included with Standard Configuration**

One Passive Probe per channel

Multi-language User Interface (English, Chinese, French,
German, Italian, Japanese, Korean, Russian and Spanish)

Getting Started Manual, Quick Reference Guide

Calibration and Performance Certificate

3-year Warranty

#### **Accessories**

GPIB Interface for WaveJet 300 Series	WJ-GPIB
10/100Base-T Interface for WaveJet 300 Series	WJ-LAN
WaveJet Carrying Case and Protective Front Cover	WJ-CASE
WaveJet Rackmount Kit	WJ-RACK

#### **Customer Service**

LeCroy oscilloscopes and probes are designed, built, and tested to ensure high reliability. In the unlikely event you experience difficulties, our digital oscilloscopes are fully warranted for three years, and our probes are warranted for one year.

This warranty includes:

- No charge for return shipping
- Long-term 7-year support
- Upgrade to latest software at no charge



Local sales offices are located throughout the world. To find the most convenient one visit www.lecroy.com

© 2008 by LeCroy Corporation. All rights reserved. Specifications, prices, availability, and delivery subject to change without notice. Product or brand names are trademarks or requested trademarks of their respective holders.

Back to the Lecroy Wavejet Series 300 Page