2303, 2304A

High Speed Power Supplies



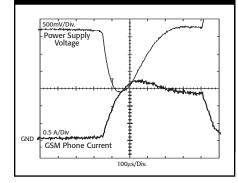
- **Optimized for battery-powered** device testing
- Ultra-fast transient response to load changes
- 5A continuous output
- Pulse peak, average, and baseline current measurements
- 100nA DC current sensitivity

MODEL 2304A

- 100W output (20V @ 5A)
- Sinks up to 3A

MODEL 2303

- 45W output (15V @ 3A, 9V @ 5A)
- Sinks up to 2A



Typical Power Supply. Transient response with 4.5m (15 ft) of cable and 1Ω /lead between source and GSM phone load.



Model 2303 or 2304A rear panel

both voltage control and power consumption monitoring for automated testing of portable, battery-operated devices. These power supplies are optimized for testing battery-operated, wireless communication devices such as cellular phones that undergo substantial load changes for very short time intervals. These power supplies exhibit outstanding voltage stability during pulse load changes and can simultaneously measure load currents, even if they are short pulses. In addition, this family of power supplies can sink current and, thus, take on the characteristics of a discharged, rechargeable battery for testing chargers and charger-control circuitry.

5A Output Capacity

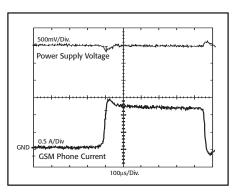
Both the 100W Model 2304A and the 45W Model 2303 can supply 5A (at 20V for the Model 2304A and 9V for the Model 2303) to serve the peak pulse loading requirements of battery-operated devices. In both instruments, the maximum current of 5A can be delivered continuously. The Model 2304A can supply up to 20V DC while the Model 2303 can supply up to 15V.

Fast Response to Load Changes

Keithley's High Speed Power Supplies are designed to simulate the current drive capacity of a battery. The power supplies simulate a battery's

response during a large load change by minimizing the maximum drop in voltage and recovering to within 100mV of the original voltage in 40µs or less.

When a portable device such as a cellular phone switches from standby mode to the full power mode of operation, the current draw on the power supply can change by as much as 1000%. While a battery's voltage will decrease by the value of the voltage drop across the battery's low internal resistance, a conventional power supply will have a significant voltage drop (more than one volt) and take milliseconds to recover to the original voltage level. For portable devices that operate at full power only for short intervals, the full power event is over before a conventional power supply can recover. For example, cellular phones designed in accordance with the GSM cellular phone standard transmit



Keithley's High Speed Power Supply. Transient response with 4.5m (15 ft) of cable and 1Ω /lead between source and GSM phone load.

and receive information in 576µs pulses. If the power supply used to test them cannot recover quickly enough, the performance of the deviceunder-test will be compromised by the power supply. If the power supply voltage drops below the threshold of the phone's low-battery detection circuitry for a sufficient amount of time, the phone will turn off during testing, giving a false indication of a failed device.

The Models 2303/2304A's fast transient response to large load changes will enable test engineers to test their portable products properly and eliminate false failures due to conventional power supplies with slow response times. In this way, the power supplies ensure maximum production throughput when testing portable

1.888.KEITHLEY (U.S. only)





2303, 2304A

High Speed Power Supplies

Ordering Information

2304A

High Speed Precision Readback Power Supply (100W)

2303

High Speed Precision Readback Power Supply (45W)

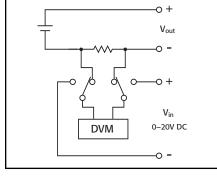
2303-P

High Speed Precision Readback Power Supply (45W, 500mA range replaces 5mA range)

Extended warranty, service, and calibration contracts are available.

Accessories Supplied

User and service manuals, CS-846 output connectors mating terminal



Fast Measurements for Power Consumption Analysis

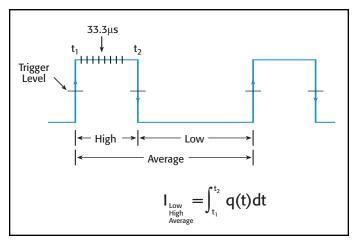
As manufacturers of portable devices strive to extend battery life and the length of time between recharges, power consumption has become an important performance indicator. Therefore, in production testing, accurate peak power and average power measurements are critical. These measurements are complicated by the fact that wireless telecommunication devices draw full load current in short pulses. The Models 2303/2304A's pulse readback measurement mode makes it possible to capture peak and average values on pulses as short as 60µs. This allows the power supply to power a device-under-test and determine its current consumption to qualify the device for its specified power consumption.

In addition to making measurements on short pulses, the 2303/2304A power supplies can measure a current pulse peak or a current pulse train that is as long as 833ms. For random pulse trains that have periods longer than 833ms, the power supplies have a special long integration mode that can make an average current measurement on up to 60s of data. To capture low current pulses from very low power devices, the Model 2303-PJ provides pulse measurement on both the 5A and 500mA ranges.

Accurate Low Current Measurements

The Models 2303/2304A are well-suited for making fast, accurate measurements of sleep and standby mode currents because they are based on Keithley's expertise in low current measure-

Model 2303/2304A Block Diagram showing DC DVM measurement capability



The Models 2303/ 2304A perform a continuous integration to make peak, average, and baseline measurements on complex load current waveforms. Integration times can be programmed with 33.3µs resolution. ment technologies. With 100nA resolution, the power supplies offer the precision needed to monitor the low sleep mode currents in today's products and in future products. They can also measure these low currents with 0.2% basic accuracy.

High Current Sinking Capacity

Keithley's power supplies can act as an electronic load and sink as much as 3A (Model 2304A) and 2A (Model 2303), so they can simulate a discharged rechargeable battery. Therefore, they can be used to verify the performance of a portable device's charger. The power supplies' current dissipation capacity allows them to test even high-current fast chargers.

Independent Digital Voltmeter Inputs

While many programmable power supplies offer output readback capabilities, Keithley's power supplies are the only instruments available that also offer a set of DVM inputs. These inputs allow the Model 2304A to measure signals from 0 to +20V (0 to +15V for the Model 2303) anywhere in the test system with the same rated accuracy as the voltage readback. The DVM and the power source can operate simultaneously. For many applications, the power supplies' built-in DVM eliminates the expense and space that a separate voltage measurement instrument would require.

Remote Display Option

If the Model 2303 or 2304A must be mounted in a location in which the display is not readily visible, an optional Model 2304-DISP Display Module can be mounted at a more convenient point, then plugged into the power supply unit. The display module also includes all instrument controls, so that the power supply can be operated remotely from the more accessible location.

ACCESSORIES AVAILABLE

Remote Display

CABLES	
7007-1	Shielded IEEE-488 Cable, 1m (3.3 ft)
7007-2	Shielded IEEE-488 Cable, 2m (6.6 ft)
SC-182	Low-Inductance Coaxial Cable (42nH/ft)
RACK MOU	NT KITS
4288-1	Single Fixed Rack Mount Kit
4288-2	Dual Fixed Rack Mount Kit
OTHER	
2303-EW	1 Year Warranty Extension
2304-EW	1 Year Warranty Extension
2304A-EW	1 Year Warranty Extension
KPCI-488	IEEE-488 Interface/Controller for the PCI Bus
KUSB-488	IEEE-488.2 USB-to-GPIB Interface Adapter
TestPoint	Test Development Software

1.888.KEITHLEY (U.S. only)

www.keithley.com



2304-DISP

2303, 2303-PJ

High Speed Power Supplies

DC VOLTAGE OUTPUT (2 Years, 23°C ± 5°C)

OUTPUT VOLTAGE: 0 to +15V DC. OUTPUT ACCURACY: $\pm (0.05\% + 10 mV)$. PROGRAMMING RESOLUTION: 5mVREADBACK ACCURACY: $\pm (0.05\% + 3 mV)$.

READBACK RESOLUTION: 1mV

OUTPUT VOLTAGE SETTLING TIME: 5ms to within stated accuracy.

LOAD REGULATION: 0.01% + 2mV LINE REGULATION: 0.5mV STABILITY: 0.01% + 0.5mV

TRANSIENT RESPONSE TO 1000% LOAD CHANGE:

Transient Recovery Time^{3,4}: $<40\mu s$ to within 100mV of previous level. $<80\mu s$ to within 20mV of previous level.

Transient Voltage Drop: <100mV, typical.³ <200mV, typical.⁴

RIPPLE AND NOISE (20Hz to 20MHz): 3mV rms/8mV p-p, typical

REMOTE SENSE: 1V max. drop in each lead. Add 2mV to the voltage load regulation specification for each 1V change in the negative output lead due to load current change.

DC CURRENT (2 Years, $23^{\circ}C \pm 5^{\circ}C$)

OUTPUT CURRENT: 0-9V: 5A max. >9V-15V: 3A max. (not intended to be operated in parallel).

COMPLIANCE ACCURACY: ±(0.16% + 5mA)⁵.

PROGRAMMED COMPLIANCE RESOLUTION: 1.25mA.

READBACK ACCURACY

READBACK RESOLUTION

 2303:
 5A range:
 100μ A.
 5mA range:
 0.1μ A.

 2303-PJ:
 5A range:
 100μ A.
 500mA range:
 10μ A.

CURRENT SINK CAPACITY: 0-5V: 2A max. 5V-15V: Derate 0.1A per volt above 5V.

LOAD REGULATION: 0.01% + 1mA. LINE REGULATION: 0.5mA. STABILITY4: 0.01% + 50\(\mu\)A.

DIGITAL VOLTMETER INPUT (2 Years, 23°C ± 5°C)

INPUT VOLTAGE RANGE: 0 to +20V DC.

INPUT IMPEDANCE: $10^{10}\Omega$ typical.

MAXIMUM VOLTAGE (either input terminal) WITH RESPECT TO OUTPUT LOW: -3V, +22V

READING ACCURACY¹: $\pm (0.05\% + 3\text{mV})$.

READING RESOLUTION: 1mV

NOTES

¹ PLC = 1.00.

Following 15 minute warm-up, the change in output over 8 hours under ambient temperature, constant load, and line operating conditions.

Remote sense, at output terminals, 1000% load change; typical.

 4 Remote sense, with 4.5m (15 ft) of 16 gauge wire and 1Ω resistance in each source lead to simulate typical test environment, up to 1.5A load change.

⁵ Minimum current in constant current mode is 6mA.

6 60Hz (50Hz)

PLC = Power Line Cycle. 1PLC = 16.7ms for 60Hz operation, 20ms for 50Hz operation.

8 Display of

9 Speed includes measurement and binary data transfer out of GPIB

DC GENERAL

MEASUREMENT TIME CHOICES: 0.01 to 10 PLC7, in 0.01PLC steps.

AVERAGE READINGS: 1 to 10.

READING TIME 1, 8,9: 31ms, typical.

PULSE CURRENT MEASUREMENT OPERATION

TRIGGER LEVEL:

2303: 5mA to 5A, in 5mA steps.

2303-PJ: 5A Range: 0mA to 5A, in 5mA steps.

500mA Range: 0mA to 500mA, in 0.5mA steps.

TRIGGER DELAY: 0 to 100ms, in 10µs steps.

INTERNAL TRIGGER DELAY: $25\mu s$

HIGH/LOW/AVERAGE MODE:

Measurement Aperture Settings: 33.3 µs to 833ms, in 33.3 µs steps.

Average Readings: 1 to 100.

BURST MODE:

Measurement Aperture: 33.3 μ s. Conversion Rate: 3600/second, typical. Number of Samples: 1 to 5000.

Transfer Samples Across IEEE Bus in Binary Mode: 4800 bytes/second, typical.

LONG INTEGRATION MODE: Measurement Time⁶: 850ms (840ms) to 60 seconds in 16.7ms (20ms) steps.

GENERAL

ISOLATION (low-earth): 22V DC max

PROGRAMMING: IEEE-488.2 (SCPI).

USER-DEFINABLE POWER-UP STATES: 5.

REAR PANEL CONNECTOR: 8-position quick disconnect terminal block for output (4), sense (2), and DVM (2).

TEMPERATURE COEFFICIENT (outside 23°C ± 5 °C): Derate accuracy specification by $(0.1 \times \text{specification})$ /°C.

OPERATING TEMPERATURE:

0° to 35°C (Full power). 0° to 50°C (Derate to 70%)

0° to 50°C (Derate to 70%)

STORAGE TEMPERATURE: -20° to 70°C.

HUMIDITY: <80% @ 35°C non-condensing.

POWER CONSUMPTION: 150VA max.

 $\label{lem:remote display/keypad option: Disables standard front panel.}$

DIMENSIONS: 89mm high \times 213mm wide \times 360mm deep (3½ in \times 8½ in \times 14½6 in).

SHIPPING WEIGHT: 5.4kg (12 lbs).

INPUT POWER: 100V-240V AC, 50 or 60Hz (auto detected at power-up).

WARRANTY: Two years parts and labor on materials and workmanship.

EMC: Conforms with European Union Directive directive 89/336/EEC EN 55011, EN 50082-1, EN 61000-3-2 and 61000-3-3, FCC part 15 class B.

SAFETY: Conforms with European Union Directive 73/23/EEC EN 61010-1.

AC LINE LEAKAGE CURRENT: 450μA @ 110VAC, typ.; 600μA @ 220VAC, typ.

RELAY CONTROL JACK: 1-channel, sink 150mA max., 15V max. 5V output, 100mA max., also available on jack. Accepts 0.173 in Bantam-type plug (CS-1003-1).

1.888.KEITHLEY (U.S. only)





High Speed Power Supplies

DC VOLTAGE OUTPUT (1 Year, $23^{\circ}C \pm 5^{\circ}C$)

OUTPUT VOLTAGE:

0 to +20V DC (for Normal Output Response).

0 to +15V DC (for Enhanced Output Response).

OUTPUT ACCURACY: ±(0.05% + 10mV).

PROGRAMMING RESOLUTION: 5mV

READBACK ACCURACY1: ±(0.05% + 10mV).

READBACK RESOLUTION: 1mV

OUTPUT VOLTAGE SETTLING TIME: 5ms to within stated accuracy.

LOAD REGULATION: 0.01% + 2mV LINE REGULATION: 0.5mV

STABILITY²: 0.01% + 0.5mV.

TRANSIENT RESPONSE TO 1000% LOAD CHANGE:

NORMAL MODE:

< 50us to within 100mV of previous level Transient Recovery Time3:

<100µs to within 20mV of previous level.

ENHANCED MODE:

Transient Recovery Time^{3,4}: < 40 us to within 100 mV of previous level.

<80µs to within 20mV of previous level.

<100mV, typical.3 Transient Voltage Drop:

<200mV typical.4

REMOTE SENSE: Automatic, 2V max. drop in each lead. Add 2mV to the voltage load regulation specification for each 1V change in the negative output lead due to load current change.

DC CURRENT (1 Year, $23^{\circ}C \pm 5^{\circ}C$)

OUTPUT CURRENT: 5A max. (not intended to be operated in parallel).

COMPLIANCE ACCURACY: ±(0.16% + 5mA)⁵

PROGRAMMED COMPLIANCE RESOLUTION: 1.25mA.

READBACK ACCURACY1

5A range: $\pm (0.2\% + 1 \text{mA})$. **5mA range:** $\pm (0.2\% + 1 \mu \text{A})$.

READBACK RESOLUTION

5A range: 100μA. 5mA range: 0.1μA.

CURRENT SINK CAPACITY:

3A max. (for Normal Output Response).

1A6 (for Enhanced Output Response)

LOAD REGULATION: 0.01% + 1mA.

LINE REGULATION: 0.5mA.

STABILITY⁴: $0.01\% + 50\mu$ A.

DIGITAL VOLTMETER INPUT (1 Year, 23°C ± 5°C)

INPUT VOLTAGE RANGE: 0 to +20V DC.

INPUT IMPEDANCE: $10^{10}\Omega$ typical.

MAXIMUM VOLTAGE (either input terminal) WITH RESPECT TO OUTPUT LOW: -3V, +22V.

READING ACCURACY¹: $\pm (0.05\% + 10 \text{mV})$

READING RESOLUTION: 1mV

NOTES

- Following 15 minute warm-up, the change in output over 8 hours under ambient temperature, constant load, and
- Remote sense, at output terminals, 1000% load change; typical.
- Remote sense, with 4.5m (15 ft) of 16 gauge wire and 1Ω resistance in each source lead to simulate typical test environment, up to 1.5A load change
- Minimum current in constant current mode is 6mA
- 60Hz (50Hz)
- PLC = Power Line Cycle. 1PLC = 16.7ms for 60Hz operation, 20ms for 50Hz operation
- Speed includes measurement and binary data transfer out of GPIB Max. continuous

DC GENERAL

MEASUREMENT TIME CHOICES: 0.01 to 10 PLC7, in 0.01PLC steps.

AVERAGE READINGS: 1 to 10. READING TIME 1, 8,9: 31ms, typical.

PULSE CURRENT MEASUREMENT OPERATION

TRIGGER LEVEL: 5mA to 5A, in 5mA steps.

TRIGGER DELAY: 0 to 100ms, in 10µs steps.

INTERNAL TRIGGER DELAY: 25us

HIGH/LOW/AVERAGE MODE:

Measurement Aperture Settings: 33.3 µs to 833 ms, in 33.3 µs steps.

Average Readings: 1 to 100.

BURST MODE:

Measurement Aperture: 33.3 µs. Conversion Rate: 3600/second, typical. Number of Samples: 1 to 5000.

Transfer Samples Across IEEE Bus in Binary Mode: 4800 bytes/second, typical.

LONG INTEGRATION MODE¹¹: Measurement Time: 850ms (840ms) to 60 seconds in 16.7ms

GENERAL

ISOLATION (low-earth): 22V DC max. PROGRAMMING: IEEE-488.2 (SCPI). USER-DEFINABLE POWER-UP STATES: 5.

REAR PANEL CONNECTOR: 8-position quick disconnect terminal block for output (4), sense

(2), and DVM (2).

RELAY CONTROL JACK: 2-channel, sink 150mA max., 15V max. Accepts 0.173 in Bantam-type

TEMPERATURE COEFFICIENT (outside 23°C \pm 5°C): Derate accuracy specification by (0.1 \times

OPERATING TEMPERATURE:

0° to 50°C (50W10 normal response, 25W10 enhanced response).

0° to 35°C (100W10 normal response, 75W10 enhanced response).

STORAGE TEMPERATURE: -20° to 70°C. HUMIDITY: <80% @ 35°C non-condensing. POWER CONSUMPTION: 200VA max.

REMOTE DISPLAY/KEYPAD OPTION: Disables standard front panel.

DIMENSIONS: 89mm high \times 213mm wide \times 360mm deep ($3\frac{1}{2}$ in \times $8\frac{1}{2}$ in \times 14\% in).

SHIPPING WEIGHT: 5.4kg (12 lbs).

INPUT POWER: 100V-240V AC, 50 or 60Hz (auto detected at power-up).

WARRANTY: One year parts and labor on materials and workmanship.

EMC: Conforms with European Union Directive directive 89/336/EEC EN 55011, EN 50082-1,

EN 61000-3-2 and 61000-3-3. FCC part 15 class B.

SAFETY: Conforms with European Union Directive 73/23/EEC EN 61010-1.



www.keithley.com

