Fluke 717, 718 and 719 Pressure Calibrators

Accurate and rugged, temperature calibration tools



Fluke 719

Fluke 719 Electric Pressure Calibrators

- Electric pump enables one-handed pressure pumping and makes pressure calibration quicker and easier
- Best in class 0.025 % pressure measurement accuracy
- Programmable pump limit settings can eliminate overpressurization-set 'pump to' pressure values
- Two ranges, 30 psi and 100 psi

Fluke 718 Pressure Calibrators

- 1, 30, 100 and 300 psi ranges available
- Pump to 300 psi, 20 bar with internal pump (718-300G)
- 718-1G includes special low volume pump and high measurement resolution for low pressure calibration

Fluke 717 Pressure Calibrators

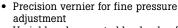
- Measure up to 10,000 psi/690 bar sensor (10000G model)
- Compatible with non-corrosive gases and liquids

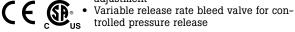


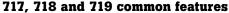
Fluke 718











- · Pressure switch test makes a difficult task easy, captures set, reset and deadband values of a pressure switch
- 717 and 718, measure pressure to 0.025 % of full scale with internal sensor
- Measure mA with 0.015 % accuracy and 0.001 mA resolution, while sourcing 24 V loop power



Fluke 717

Specifications

Models	Range	Resolution	Comment		
717-1	+/- 1 psi, 27.5 in H ₂ 0,	+0.0001 psi, 0.0001 kPa, 0.0001 in H ₂ 0	Fluke 718 dry air only and includes on board pump		
718-1G	(-7 - +7 kPa)				
717-15G	-12 to 15 psi, -83 to 103 kPa	0.001 ps1, 0.01 kPa, 0.01 in H ₂ 0	_		
717-30G	-12 to + 30 psi,	0.001 psi, 0.001 kPa, 0.001	Fluke 718 and Fluke 719 dry air only and includes on board pump		
718-30G* and 719-30G	(-83 to 207 kPa)	in H ₂ 0			
717-100G	-12 to + 100 psi,	0.01 psi, 0.01 kPa, 0.01 in H ₂ 0	Fluke 718 and Fluke 719 dry air only and includes on board pump		
718-100G*	(-83 to 690 kPa)				
717-300G	-12 to +300 psi,	0.01 psi, 0.01 kPa, 0.01 in H ₂ 0	Fluke 718 dry air only and includes on board pump		
718-300G* and 719-100G	(-83 to +2070 kPa)				
717-500G	0-500 psi, 0-3450 kPa	0.01 psi, 0.1 kPa	Compatible with non-corrosive gases and fluids		
717-1000G	0-1000 psi, 0-6900 kPa	0.01 psi, 0.1 kPa	Compatible with non-corrosive gases and fluids		
717-1500G	0-1500 psi, 0-10342 kPa	0.1 psi, 1 kPa	Compatible with non-corrosive gases and fluids		
717-3000G	0-3000 psi, 0-20700 kPa	0.1 psi, 1 kPa	Compatible with non-corrosive gases and fluids		
717-5000G	0-5000 psi, 0-34500 kPa	0.1 psi, 1 kPa	Compatible with non-corrosive gases and fluids		
717-10000G	0-10000 psi, 0-69000 kPa	1 psi, 1 kPa	Compatible with non-corrosive gases and fluids		
Pressure accuracy	0.035 % of range, 1 year. 0.025 % for 6 months, 717 and 718-1G: 0.05 % 6 months, 1 year, 718 and 717-300G 0.035 % 6 months, 0.05 % 1 year				
mA measurement	0-24 mA range	0.001 mA resolution	Accuracy: ± 0.015 % + 1 count		
Loop power	24 V dc		Accuracy: ± 10 %		

^{*}Intrinsically safe models available, see page 39. Warranty: Three-year on calibrator, one

Ordering information

Included accessories	Models			
Test leads, alligator clips, holster, test hose (719), one 9 V alkaline battery (two 9 V bat- teries in 718 and 719),	FLUKE-719 30G	Electric Pressure Calibrator	FLUKE-719-100G	Electric Pressure Calibrator
	FLUKE-718 1G	Pressure Calibrator	FLUKE-718 30US	Pressure Calibrator
	FLUKE-718 100US	Pressure Calibrator	FLUKE-718 300G	Pressure Calibrator
	FLUKE-717 1G	Pressure Calibrator		
safety sheet.	FLUKE-717 15G	Pressure Calibrator	FLUKE-717 30G	Pressure Calibrator
	FLUKE-717 100G	Pressure Calibrator	FLUKE-717 300G	Pressure Calibrator
	FLUKE-717 500G	Pressure Calibrator	FLUKE-717 1000G	Pressure Calibrator
	FLUKE-717 1500G	Pressure Calibrator	FLUKE-717 3000G	Pressure Calibrator
	FLUKE-717 5000G	Pressure Calibrator	FLUKE-717 10000G	Pressure Calibrator

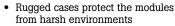
For a full list of Fluke 700 Pressure Modules, visit www.fluke.com/pressure

Pressure modules

Fluke 700 Series Pressure Modules

- 29 pressure modules
- · 8 intrinsically safe pressure modules*
- Ranges from 1.000 in H₂0 (0.2491 kPa) to 10,000 psi





• Full-accuracy performance from 0 °C to 50 °C

*For use with 718Ex and 725Ex only



Fluke Process Calibrators in this catalog displaying the Pressure Enabled symbol display readings from the 700 Series Pressure Modules.

Recommended accessories









700HTP-2 Hydraulic Test Pump See page 61



Large Soft Case See page 56

Check price and availability at www.fluke.com/wtb