# **Spectrum Analyzers**

3250 Series 1 kHz to 26.5 GHz Spectrum Analyzers





The NEW 3250 Series compact, digital spectrum analyzers...

## **Performance and Accuracy**

- Powerful RF performance, phase noise -115 dBc/Hz, DANL -145 dBm/Hz
- Vector analyzer with 30 MHz I/Q demodulation bandwidth
- Measurement personality options including GSM/EDGE, UMTS, CDMA2000/1xEVDO, WLAN and WiMAX
- Remote control via LAN, GPIB, RS-232C
- S/W extension based on Windows® XP
- 7" wide touch panel display
- · Standard removable hard disk
- Optional 3 GHz and 8 GHz tracking generator
- Optional EMI receiver and preselectors
- Portability based on light and compact design

The 3250 Series has been developed to provide market leading performance at a low cost. The innovative compact design of the 3250 spectrum analyzer employs the latest digital processing and RF technology, providing accomplished accuracy, stability and measurement speed.

To support the constantly evolving wireless communication market, the 3250 incorporates a standard 30 MHz bandwidth digitizer and digital modulation analysis S/W. The instrument has been optimized for various mobile and wireless communication measurements such as GSM/EDGE, UMTS, WiMAX and WiBRO.

With its powerful RF performance and advanced applications the 3250 Series is ideally suited for RF development, design analysis and testing. All models have a Windows® XP operating system, remote control capabilities via LAN, GPIB and RS-232C as well as a 7" touch panel screen, ensuring ease of operation and exceptional connectivity. The internal web server allows remote control from a web browser or tablet PC.


Optional measurement personality libraries for leading wireless communication technologies provide the 3250 Series exceptional measurement and demodulation capability for development and manufacturing engineers to optimize designs, improve throughput or examine signals.

Optional EMI Receiver and preselectors add comprehensive pre-compliance testing capability.


# **Optional Tracking Generators**

Tracking generator options are available for all frequency models. The tracking generator has a specified frequency range of 9 kHz to 3 GHz or 8 GHz and a level range from 0 dBm down to -30 dB. The tracking generator can be used to make high dynamic range measurements on components and devices, particularly filters. A normalize function is available to allow the markers to display relative flatness/frequency response.

3251	1 kHz to 3 GHz		
3252		1 kHz to 8 GHz	
3253		1 kHz to 13.2 GHz	
3254			1 kHz to 26.5 GHz



Front of 3250 Series



Back of 3250 Series

# **SPECIFICATION**

## **FREQUENCY**

#### FREOUENCY RANGE

1 kHz ~ 3 GHz/ 8 GHz/13.2 GHz/ 26.5 GHz

#### Resolution

1 Hz

#### FREQUENCY REFERENCE PPM

Temperature Drift  $\pm 1/\pm 0.01$  (option) Aging per year\*  $\pm 1/\pm 0.01$  (option) \* Horizontal resolution is span/(sweep points-1)

#### FREQUENCY READOUT

Marker resolution depending on span (1 Hz minimum)

Accuracy ±(marker frequency x reference error+ 3% span + 5% RBW)

#### FREQUENCY COUNTER

Resolution 1 Hz/10 Hz/100 Hz /1 kHz

Accuracy ± (reference frequency accuracy x marker frequency) + (counter resolution + 1.1.5P)

frequency)  $\pm$ (counter resolution +1 LSB)

Sensitivity -45 dBm @ 13.2 GHz > f > 2 MHz, span < 3 MHz -40 dBm @ 26.5 GHz > f > 13.2 GHz, span < 3 MHz

## FREQUENCY SPAN

Range 0 Hz, 10 Hz~3 GHz/8 GHz/13.2 GHz/26.5 GHz

Resolution 1 Hz

Accuracy  $\pm 1\%$ 

**SWEEP** 

Zero Span 1 us to 2000 sec,  $\pm 0.5\%$ 

Span  $\geq$ 10 Hz 10 ms to 2000 sec,  $\pm$ 0.5% nominal

**Sweep Points** 3 to 8192 (span=0 Hz)

101 to 8192 (span≥10 Hz)

**TRIGGER** 

Source External, video, free run, burst

Offset Span  $\geq$ 10 Hz 1  $\mu$ s to 500 ms

Span = 0 Hz -150 ms to +500 ms

## SPECTRAL PURITY

Phase Noise [dBc/Hz] @ F=1 GHz

1 kHz offset -92 (-95 typical)

10 kHz offset -112 (-118 typical)

100 kHz offset -112 (-115 typical)

1 MHz offset (-134 typical)

10 MHz offset (-138 typical)

## RESIDUAL FM

<100 x N Hzp-p in 1 sec N : LO Harmonic order

Frequency		Band	N
0 Hz ~ 3 GHz	0	1	
2.9 GHz ~ 6.4 GHz	1	1	
6.3 GHz ~ 13.2 GHz	2	2	
13.1 GHz ~ 26.5 GHz	3	4	

## RESOLUTION BANDWIDTHS

3 dB bandwidths 1 Hz to 5 MHz (1-2-3-5 Sequence)

#### **Bandwidth Accuracy**

	20-30°C	0-55°C
500 Hz~500 kHz Filter	±3%	±5%
1 MHz~5 MHz Filter	±10%	±12%

#### Shape Factor -60 dB: -3 dB

<5 (@ 500 Hz~5 MHz)

## **Bandwidth Switching Uncertainty**

±0.05 dB nominal @ 5 kHz RBW reference, CF=100 MHz

#### VRW

#### 3 dB Bandwidths

1 Hz to 3 MHz, none (1-2-3-5 sequence)

#### FFT FILTERS

3 dB Bandwidths 1 Hz to 300 Hz (1-2-3-5 sequence)

Bandwidth Accuracy <1%, Nominal Shape Factor (-60 dB: -3 dB) <4.5, Nominal

## **AMPLITUDE**

#### **DISPLAY RANGE**

DANL to + 30 dBm

### MAXIMUM INPUT LEVEL

DC (AC coupled)  $\pm 50 \text{ VDC}$ CW RF Power +30 dBm

Peak Power +50 dBm, 5 μs pulse width; 0.5% duty

cycle

Preamp on +20 dBm

## RF Input Attenuator

Range 0 to 55 dB

Steps 5 dB

Switching Accuracy  $\pm 0.5 dB @ 100 MHz$ 

±0.5 dB @ <13.2 GHz ±0.8 dB @ 13.2 GHz ~ 26.5 GHz

1 dB CP [dBm]

0 dB RF attenuation -10 dBm @ 10 MHz to 3 GHz

0 dBm @ 3 GHz to 26.5 GHz

Preamp on -32 dBm @ 1 GHz

## THIRD-ORDER INTERMODULATION DISTORTION (TOI) [dBm]

Two -30 dBm tones at input mixer with tone separation >100 kHz +8 dBm @ 10 MHz to 200 MHz

+12 dBm (15 typical) @ 200 MHz to 26.5 GHz

## SECOND HARMONIC INTERCEPT (SHI)

+40 dBm typical @  $\sim$  1.5 GHz, -30 dBm input

+80 dBm @ 1.5 GHz to 26.5 GHz, -30 dBm input

#### DISPLAYED AVERAGE NOISE LEVEL (DANL) [dBm/Hz]

0 dB RF attenuation, 50  $\Omega$  termination

RBW 1 Hz, VBW 1 Hz, preamp OFF

	20-30°C	0-55°C
100 kHz to 10 MHz	-135	-132
10 MHz to 2 GHz	-143, -145 typical	-140, -142 typical
2 GHz to 2.9 GHz	-141, -145 typical	-138, -142 typical
2.9 GHz to 3 GHz	-139, -141 typical	-136, -140 typical
3 GHz to 13.2 GHz	-141, -145 typical	-138, -142 typical
13.2 GHz to 18 GHz	-138, -142 typical	-135, -139 typical
18 GHz to 26.5 GHz	-133, -138 typical	-130, -135 typical

#### IMMUNITY TO INTERFERENCE

Residual Responses -90 dBm (0 dB RF attenuation, 50  $\Omega$ 

termination)

-85 dBm from 11-14 GHz and above

23 GHz (3254 only)

Other Input Related

Spurious [dBc]

-55 @ -30 dBm input

## **DISPLAY RANGE**

Log Scale 0.1 to 1 dB / div in 0.1 dB steps

1 to 20 dB / div in 1 dB steps

Linear Scale 10 Divisions

Units of Level Axis dBm, dBmV, dBμV, V, W (log level

display) mV, μV, dBmV (linear level

display)

## REFERENCE LEVEL

Logarithmic Range -170 dBm to +30 dBm, 0.1 dB steps

Linear Range 7.07 nV to 7.07 V in 1% steps

Accuracy 0 dB

**TRACES** 

Number 3 traces

Trace Detectors Normal, peak, sample, negative peak,

log power average, RMS average, and

voltage average

Trace Functions Clear/write, max hold, min hold, view,

blank, average

## FREQUENCY RESPONSE

10 dB input attenuation, preselector centering applied

	20-30°C	0-55°C
1 MHz to 3.0 GHz	±0.5 dB	±1.0 dB
3.0 GHz to 8 GHz	$\pm 1.0 \; dB$	±3.0 dB
8 GHz to 13.2 GHz	$\pm 1.5 dB$	±4.0 dB
13.2 GHz to 22 GHz	±2.0 dB	$\pm 5.0~dB$
22 GHz to 26.5 GHz	±2.5 dB	±5.0 dB
1 MHz to 3.0 GHz	Preamp ON	±1.0 dB

## **DISPLAY LINEARITY [dB]**

Linear and Log Switching 0

Erro

Log Scale Switching 0

Error

Linearity  $\pm 0.1$  total @ input mixer level

≤-20 dBm

±0.13 total @ -20 dBm <mixer level

≤-10 dBm

## **VECTOR ANALYSIS**

Maximum digitizer analysis bandwidth	30 MHz
Digitizer ADC Resolution	14 bits
Dynamic Range	85 dB

Residual FM <1% (nominal)

Capture Memory 128 Mbytes (32 Msamples)

Modulation Formats PSK 8, 16, 32, 64

BPSK, QPSK, OQPSK

Differential, shifted

4, 8, 16, 32, 64, 128, 256

Maximum Symbol Rate 13 MHz

OAM

Filters Raised cos

Root raised cos

## AM/FM DEMODULATION

Input Power Range -60 dBm to +30 dBm, preamp OFF

-80 dBm to +30 dBm, preamp ON

Modulation Rate Range 1 Hz to 10 kHz @ RBW 10 kHz to

100 kHz

1 Hz to 30 kHz @ RBW 200 kHz to

500 kHz

Peak FM Deviation 200 Hz - 500 kHz

FM Deviation Accuracy  $\pm 5\%$ AM Depth Range 5% - 99%AM Depth Accuracy  $\pm 5\%$ 

Audio Output Port Loudspeaker, phone jack

## INPUTS AND OUTPUTS

## RF INPUT

Type Front APC 2.92 mm, 50  $\Omega$  (26.5 GHz)

VSWR>10 dB input attenuation <1.5 nominal @10 MHz to 3 GHz <1.8 nominal @ 3 GHz to 13.2 GHz <2.0 nominal @ 13.2 GHz to 26.5 GHz

## **3RD IF OUTPUT**

Type Rear BNC female, 50 W

Frequency 21.4 MHz

Bandwidth 16 MHz Max, different as prefilter

Level +2 dBm nominal, at top of screen

**Audio Output** 

Type Front Phone jack

Ext Trigger Input

Type Rear BNC female, 10 k $\Omega$  nominal

Trigger level TTL nominal

Sweep Gate Output

Type Rear BNC female Trigger level TTL nominal

#### Reference Frequency Output

Type Rear BNC female, the same as reference

input port

Frequency 10 MHz

Level +5 dBm, nominal

Reference Frequency Input

Type Rear BNC female, the same as reference

output port Frequency 10 MHz

Required level -5 to +15 dBm nominal

**GPIB** 

Type Rear IEEE 488.2, 24 - pin female

Command set SCPI 1997.0

Interface functions SH1, AH1, T6, L4, SR1, RL1, PP0, DC1,

E2, LE0, TE0

Serial Interface

Rear RS - 232 - C (COM), 9 - pin D - SUB

female

LAN Interface

Rear 10 / 100 / 1000 Base T, Connector RJ 45

USB

Front/Rear USB 2.0, Front: 2 EA, Rear: 2 EA

Supports mouse, keyboard and printer.

Monitor Output (VGA)

Rear 15-pin mini D-SUB

Cal. Out

Frequency Front 40 MHz

Level -20 dBm + 1.0

#### GENERAL SPECIFICATIONS

## **DISPLAY**

Size

7" Wide color TFT LCD (Touch-Screen)

Resolution

800 x 480 pixels

**MASS MEMORY** 

Hard Disk, Removable, 80 GB

**ENVIRONMENTAL CONDITIONS** 

MIL - PRF - 28800 F, Class 3

**Temperature** 

Operating  $0^{\circ}\text{C to} + 50^{\circ}\text{C}$ Permissible  $0^{\circ}\text{C to} + 55^{\circ}\text{C}$ Storage  $-40^{\circ}\text{C to} + 71^{\circ}\text{C}$ 

Permissible temperature has slightly wider range as compared to the normal operating temperature. We guarantee the specification of the equipment when operating within the Operating Temperature range. We guarantee that the equipment is functional when operating within the Permissible Temperature.

Humidity

5% to 95% (5  $\sim$  75% above 30°C, 5  $\sim$  45% above 40°C)

Altitude

up to 4600 metres

MECHANICAL RESISTANCE

MIL-PRF-28800F, Class 3

Vibration, Random

5 Hz to 500 Hz

Vibration, Sinusoidal

5 Hz to 55 Hz

Shock

30 G, Half-sine shock

**EMC** 

EN 61326-1 : 2006 EN 55022 : 2006

EN 55024: 1998 + A1 + A2 EN 61000 - 3 - 2: 2000 + A2 EN 61000 - 3 - 3: 2000 + A1 + A2

**SAFETY** 

EN 61010 - 1: 2001 (2nd Edition)

**AC POWER SUPPLY** 

100 V AC to 240 V AC

(Limit 90 V AC to 264 V AC)

50 Hz to 60 Hz

**Power Consumption** 

120 Watt max

**DIMENSIONS** 

(WxHxD) [mm]

373 (W)  $\times$  194 (H)  $\times$  401 (D) without handles and feet down 384 (W)  $\times$  203 (H)  $\times$  437 (D) with handles and feet down

(WxHxD) [inches]

14.7 (W) x 7.6 (H) x 15.8 (D) without handles and feet down 15.1 (W) x 8 (H) x 17.2 (D) with handles and feet down

**WEIGHT** 

Model

3251 3252 3253 3254 [kg] 11.0 12.8 13.0 13.4

RECOMMENDED CALIBRATION INTERVAL

1 - year

STANDARD WARRANTY

2 - year

## 3 GHz TRACKING GENERATOR- 325X/1

#### Frequency Range

9 kHz to 3 GHz

## **Output Level**

-30 dBm to 0 dBm

#### **Output Level Resolution**

0.1 dB

#### Absolute Level Accuracy

±2.0 dB

#### Flatness [dB] at -10 dBm

9 kHz to 100 kHz,  $\pm 4.0$ , Before Normalization 100 kHz to 3 GHz  $\pm 2.5$  Before Normalization 9 kHz to 3 GHz  $\pm 1.0$  After Normalization

#### **Spurious**

Harmonics, <-15 dBc from 5 MHz to 3 GHz

Non harmonics, <-30 dBc

#### Leakage

-90 dBm

#### **VSWR**

<1.5 @ 0 dBm Output Level

#### Connector

N female, 50  $\Omega$ 

#### 8 GHz TRACKING GENERATOR- 325X/2

### Frequency Range

100 kHz to 8 GHz

## **Output Level**

0 dBm to -20 dBm (in 0.5 dB steps)

## **Attenuator Steps**

0.5 dB

#### Absolute Level Accuracy

100 kHz to 3 GHz  $\pm 3$  dB 3 GHz to 8 GHz  $\pm 4.5$  dB

#### Flatness [dB] @ -10 dBm

100 kHz to 3 GHz  $\pm 3 \text{ dB, before normalization}$  3 GHz to 8 GHz  $\pm 4.5 \text{ dB, before normalization}$   $\pm 1.0 \text{ dB, after normalization}$ 

#### **Spurious**

Harmonics, <-15 dBc

Non-harmonics, <-20 dBc

## Leakage at TG output level 0 dBm

100 kHz to 3 GHz -90 dBm 3 GHz to 8 GHz -80 dBm

# **VSWR**

100 kHz to 3 GHz <1.5:1 @-10 dBm output level

3 GHz to 8 GHz <2:1 all output levels

#### Connector

N Female, 50  $\Omega$ 

#### PRE-SELECTOR- OPTION 5

When selected, all specifications remain the same except for the following:

#### Frequency Range- AC Coupled

9 kHz to 30 MHz

#### Preselection

7 preselection filters

9 kHz to 150 kHz, fixed LPF

150 kHz to 600 kHz, fixed BPF

600 kHz to 1.2 MHz, fixed BPF

1.2 MHz to 2.5 MHz. fixed BPF

2.5 MHz to 5 MHz, fixed BPF

5 MHz to 10 MHz, fixed BPF

10 MHz to 30 MHz, fixed BPF

## Third order intercept point (IP3) (dBm)

Two - 30 dBm tones at input mixer with tone separation >100 kHz

Preselector OFF, preamp OFF

+8 @ 10 MHz to 200 MHz

+12, +15 typical @ 200 MHz, to 8 GHz

Preselector ON, preamp OFF

+8 @ 10 MHz to 30 MHz

Preselector ON, preamp ON

-10 typical @ <100 MHz

-10, -8 typical @ 100 MHz to 1 GHz

-8, -5 typical @ 1 GHz to 3 GHz

## Second order intercept point (IP2) (dBm) -30 dBm input

Preselector OFF, preamp OFF

+40 typical @ 10 MHz to 4 GHz

Preselector ON, preamp OFF

+40 typical @ 10 MHz to 4 GHz

Preselector ON, preamp ON

+25 typical @ 10 MHz to 1.5 GHz

## Displayed Average Noise Level (DANL) (dBm)

0 dB RF attenuation, 50 termination, zero span, sweep time 100 msec, RBW 1 kHz, VBW 10 Hz, Average detector, trace average 10, nomalize to RBW 1 Hz

Preselector OFF, preamp OFF

-130 @ 9 kHz to 1 MHz

-140, -150 typical @ 1 MHz to 10 MHz

-145, -149 typical @ 10 MHz to 1 GHz

-143, -147 typical @ 1 GHz to 1.5 GHz

-141, -145 typical @ 1.5 GHz to 2.5 GHz

-139, -142 typical @ 2.5 GHz to 3 GHz

-142, -147 typical @ 3 GHz to 6.4 GHz

-140, -145 typical @ 6.4 GHz to 8 GHz

Preselector ON. preamp OFF

-130 @ 9 kHz to 1 MHz

-142, -147 typical @ 1 MHz to 30 MHz

Preselector ON, preamp ON

-140 @ 9 kHz to 1 MHz

-158, -165 typical @ 1 MHz to 30 MHz

-162, -165 typical @ 30 MHz to 1 GHz

-160, -163 typical @ 1 GHz to 1.5 GHz

-157, -160 typical @ 1.5 GHz to 2.3 GHz

-155, -158 typical @ 2.3 GHz to 3 GHz

## Frequency Response

10 dB input attenuation, preselector centering applied, reference to 100 MHz  $\,$ 

Preselector OFF, preamp OFF

±0.5 dB @ 9 kHz to 3.0 GHz

±1.0 dB @ 3.0 GHz to 8 GHz

Preselector OFF, preamp ON

±0.7 dB @ 9 kHz to 3.0 GHz

Preselector ON, preamp ON

 $\pm 1.0$  dB @ 9 kHz to 1.0 GHz

±1.5 dB @ 1 GHz to 3.0 GHz

# **SOFTWARE OPTIONS**

	2G Cellular	3G C	ellular	Wireles	ss Data
Measurement Function	GSM/EDGE	UMTS (ULS) HSUPA	cdma2000r 1xEV-DO	WLAN (802.11a,b,g)	WIMAX (802.16e OFDMA)
3250 option	8	9	10	11	12
Power	4	4	4	4	4
Power Template				4 (ramp time 802.11b)	4
Occupied BW		4		4 (802.11a,g only)	4
Code Domain Power		4	4		
Peak Code Domain Error		4	(RC3, 4)		
Magnitude Error		4	4		
Phase Error	4 (GSM)	4	4		
IQ Skew		4		4	4
Gain Imbalance		4		4	4
EVM	4 (EDGE)	4 (QPSK & composite)	(QPSK & composite)	4 single/all carriers- data or pilot	4 single/all carriers- data or pilot
Constellation Error				4 (a only)	4
Rho			4 (composite)		
Symbol/Chip Timing				4	4
Carrier Suppression (Origin Offset)	(EDGE)		(QPSK)		
Frequency Error	4	4	4	4	4
Spectral Emissions	(ORFS)		4 (Spectral Mask)	4 (Spectral Mask)	4 (Spectral mask)
Spectral Flatness				4 (a, g only)	4
Adjacent Channel Power		(ACLR)	(ACPR)	(ACP)	
CCDF		4	4	4	4
BER	4 (GSM)	4			

# VERSIONS, OPTIONS AND ACCESSORIES

When ordering please quote the full ordering number information.

Ordering Numbers Standard units	Versions
3251/0	Spectrum Analyzer (1 kHz $\sim$ 3 GHz)
3251/1	Spectrum Analyzer (1 kHz $\sim$ 3 GHz) incl. 3 GHz Tracking Gen
3252/0	Spectrum Analyzer (1 kHz $\sim$ 8 GHz)
3252/1	Spectrum Analyzer (1 kHz $\sim$ 8 GHz) incl. 3 GHz Tracking Gen
3252/2	Spectrum Analyzer (1 kHz $\sim$ 8 GHz) incl. 8 GHz Tracking Gen
3253/0	Spectrum Analyzer (1 kHz $\sim$ 13.2 GHz)
3253/1	Spectrum Analyzer (1 kHz $\sim$ 13.2 GHz) incl. 3 GHz Tracking Gen
3253/2	Spectrum Analyzer (1 kHz $\sim$ 13.2 GHz) incl. 8 GHz Tracking Gen
3254/0	Spectrum Analyzer (1 kHz $\sim$ 26.5 GHz)
3254/1	Spectrum Analyzer (1 kHz $\sim 26.5$ GHz) incl. 3 GHz Tracking Gen
3254/2	Spectrum Analyzer (1 kHz $\sim 26.5$ GHz) incl. 8 GHz Tracking Gen
Hardware	

High Stability Oscillator

Pre-Selector (A, B band)

Software	
Opt.08	GSM/EDGE Measurement Suite
Opt.09	UMTS UL Measurement Suite
Opt.10	CDMA2000/1xEVDO Measurement Suite
Opt.11	WLAN Measurement Suite
Opt.12	WiMAX Measurement Suite
Opt.13	EMI Measurement Suite
Supplied Acce	centiae

## Supplied Accessories

Operating Manual on CD-ROM

Mains lead R5-232 lead

N-type/PC 3.5 Adaptors (3254 only)

## **Optional Accessories**

80027	Soft Carrying Case
80039	Connector and Cable Assembly
80040	Hard Carrying Case
80041	Rack Mounting Kit
47090/006	Service Manual

**CHINA Beijing** 

Opt.03

Opt.05

Tel: [+86] (10) 6539 1166 Fax: [+86] (10) 6539 1778

**CHINA Shanghai** 

Tel: [+86] 21 2028 3588 Fax: [+86] 21 2028 3558

**CHINA Shenzhen** 

Tel: [+86] (755) 3301 9358 Fax: [+86] (755) 3301 9356

**FINLAND** 

Tel: [+358] (9) 2709 5541 Fax: [+358] (9) 804 2441

As we are always seeking to improve our products,

Parent company Aeroflex, Inc. @Aeroflex 2013.

**FRANCE** 

Tel: [+33] 1 60 79 96 00 Fax: [+33] 1 60 77 69 22

**GERMANY** 

Tel: [+49] 89 99641 0 Fax: [+49] 89 99641 160

INDIA

Tel: [+91] 80 [4] 115 4501 Fax: [+91] 80 [4] 115 4502

JAPAN

Tel: [+81] (3) 3500 5591 Fax: [+81] (3) 3500 5592 **KOREA** 

Tel: [+82] (2) 3424 2719 Fax: [+82] (2) 3424 8620

**SCANDINAVIA** 

Tel: [+45] 9614 0045 Fax: [+45] 9614 0047

SINGAPORE

Tel: [+65] 6873 0991 Fax: [+65] 6873 0992

**TAIWAN** 

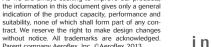
Tel: [+886] 2 2698 8058 Fax: [+886] 2 2698 8050 **UK Stevenage** 

Tel: [+44] (0) 1438 742200 Fax: [+44] (0) 1438 727601 Freephone: 0800 282388

USA

Tel: [+1] (316) 522 4981 Fax: [+1] (316) 522 1360 Toll Free: 800 835 2352













Our passion for performance is defined by three attributes represented by these three icons: solution-minded, performance-driven and customer-focused.